

WEEKS182

15 to 17

5-CARD MAJOR



2.

STAYMAN: Should guarantee at least one major of exactly 4 cards.

TRANSFER: Shows 5+ hearts.

2

TRANSFER: Shows 5+ spades.

24

TRANSFER: Shows 6+ clubs



INVITATIONAL

3.

TRANSFER: Shows 6+ diamonds







NO NEED TO GET COMPLICATED ©

SMOLEN 🧱






PEN.

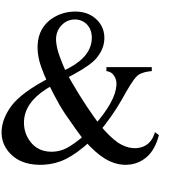
OTHER

NOTE:

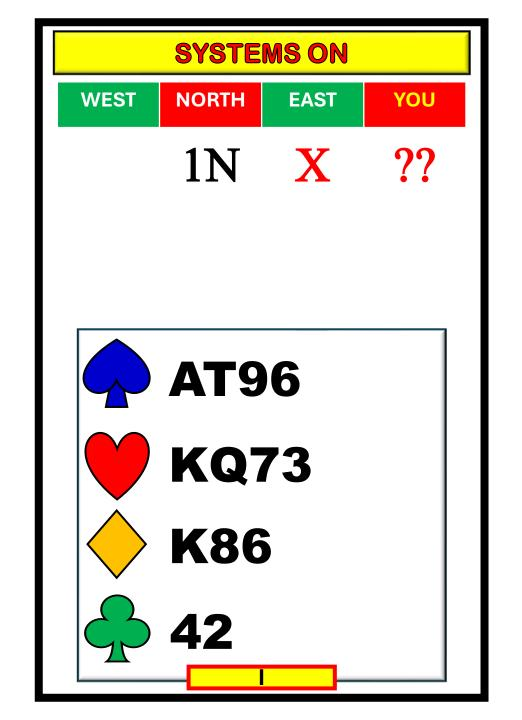
These are simply the minimum suggested agreements for our time together. If your partnership has more advanced methods, please maintain those methods.

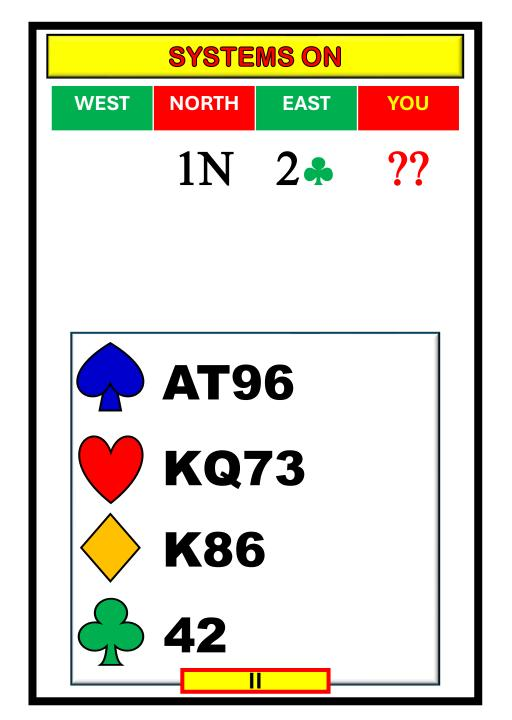
SYSTEMS ON AFTER

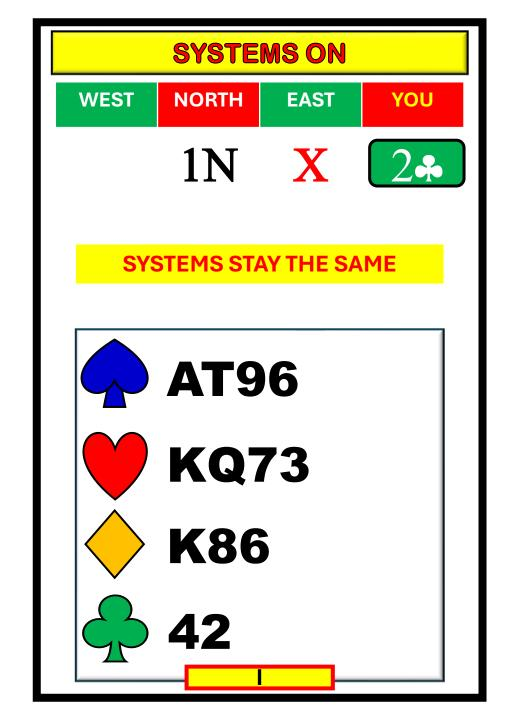


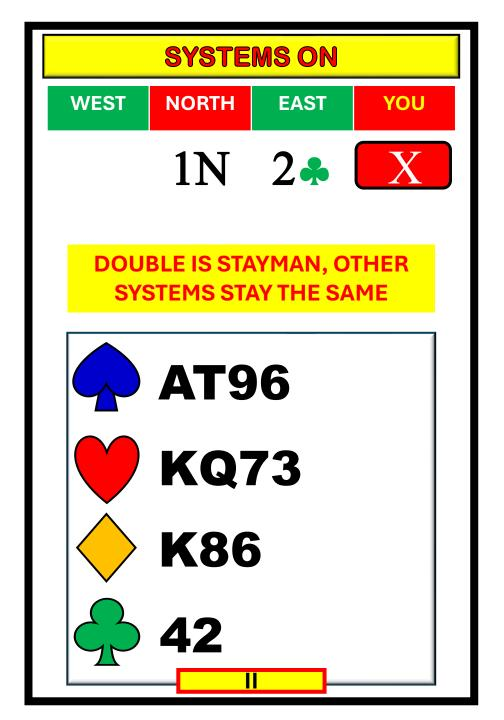






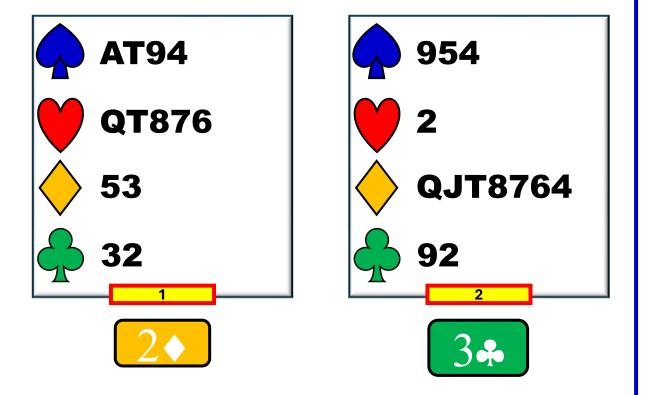




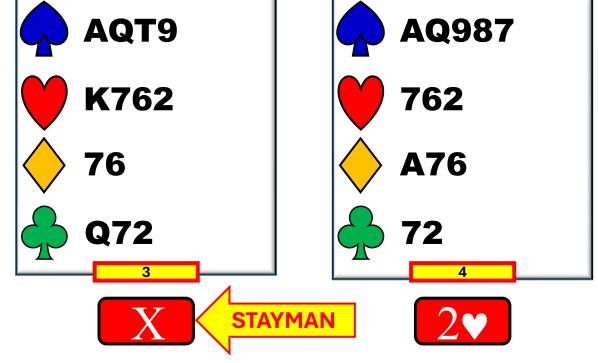


WEST	NORTH	EAST	YOU	WEST	NORTH	EAST	YOU
	1N	X	??		1N	2.	??

Our systems are the same after the double.

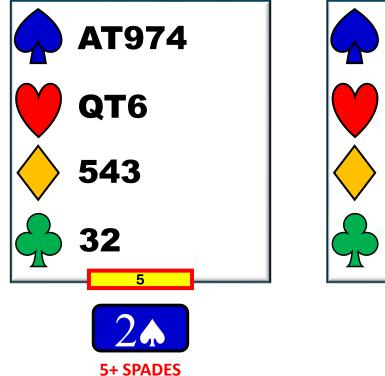


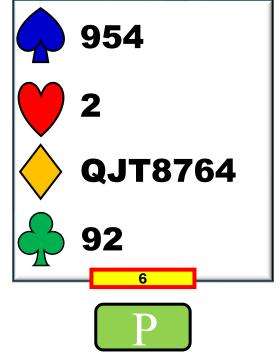
Our systems have one small change after 2 Club overcalls.



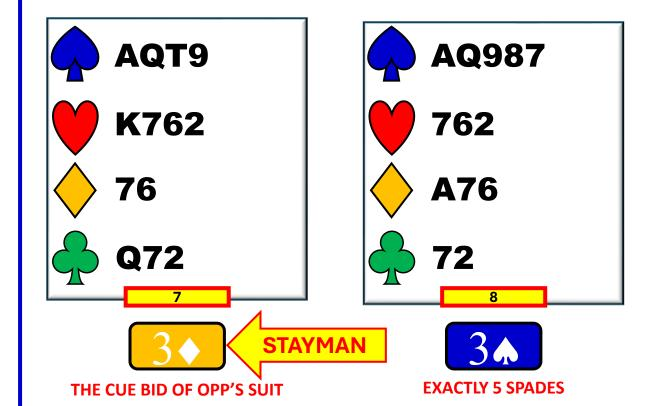
WEST	NORTH	EAST	YOU	WEST	NORTH	EAST	YOU
	1N	2 🕶	??		1N	2 🔸	??

We SIGNOFF at the TWO LEVEL

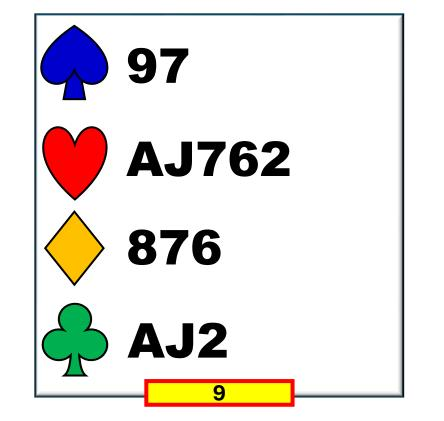


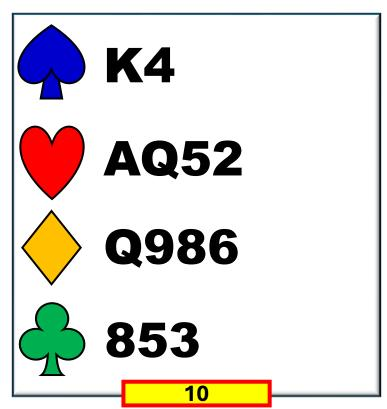


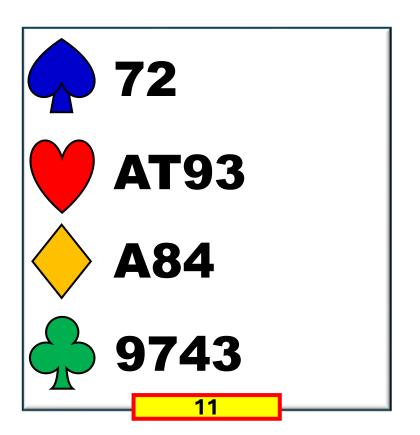
We GAME FORCE at the THREE LEVEL



west north east you 1N $2 \spadesuit$??

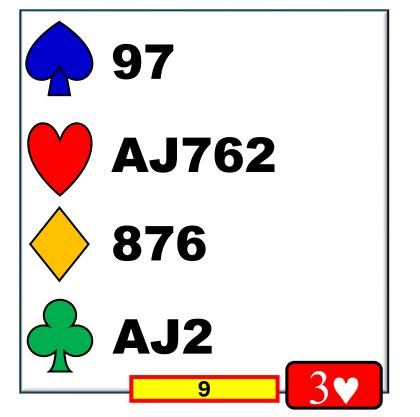




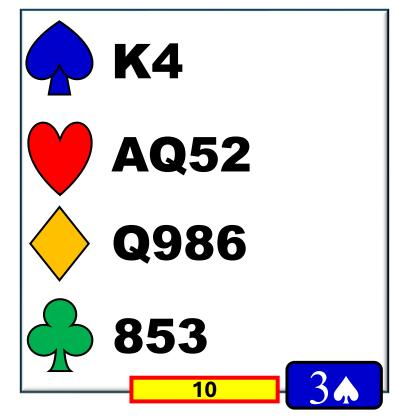


west north east you $1N \hspace{1cm} 2 \hspace{-.5mm} \stackrel{\wedge}{\longrightarrow} \hspace{1cm} ??$

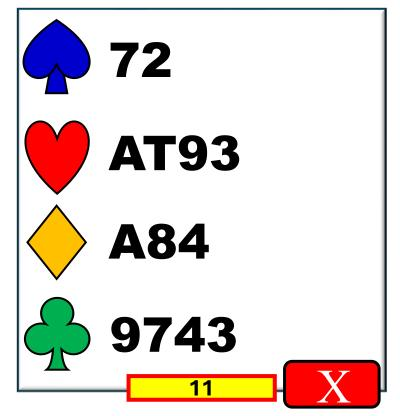
Game forcing with exactly 5H. Gives opener the choice of games.



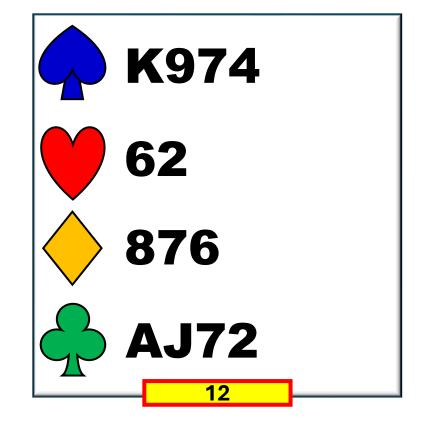
Cue-bid of opponent's suit is game forcing Stayman.

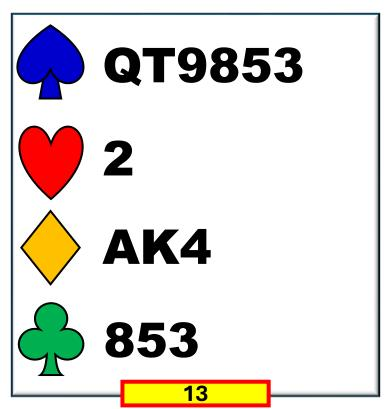


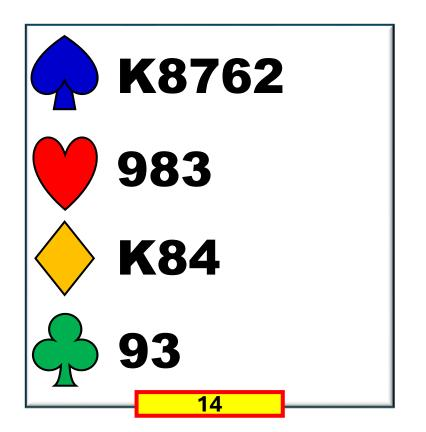
Doubles of natural overcalls are "Negative" (Flexible but major focused)



west north east you 1N 2 \checkmark ??

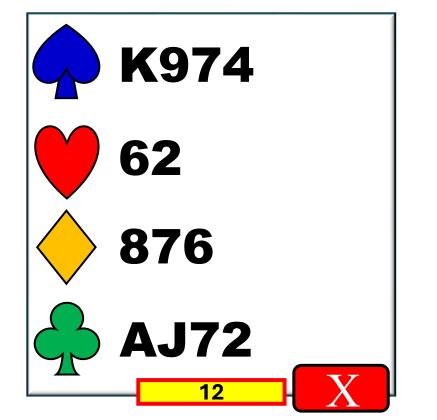




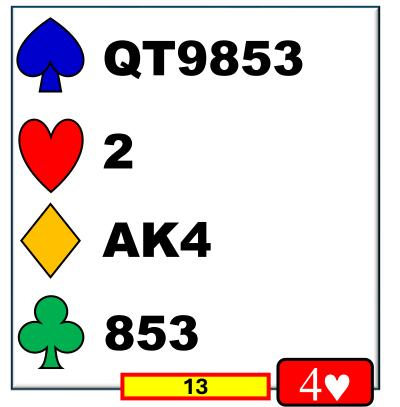


west north east you 1N 2 \checkmark ??

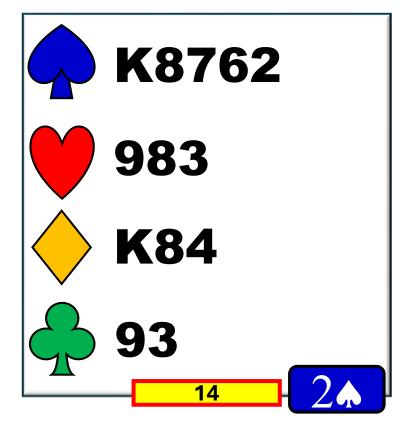
NEGATIVE DOUBLE

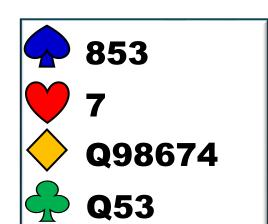


TEXAS TRANSFER Always "ON" in comp when jump.



NATURAL SIGNOFF

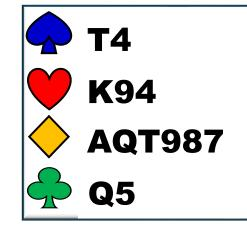




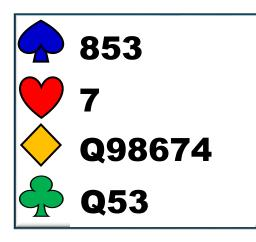
WEST	NORTH	EAST	YOU
	1N	P	??


84
73
J84
KJ9763

WEST	NORTH	EAST	YOU
	1N	2.	??

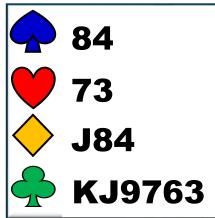


WEST	NORTH	EAST	YOU
	1N	P	??



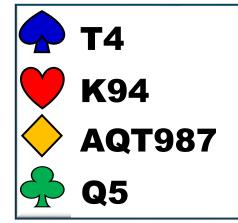


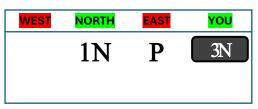
RULE - We should always transfer when we are improving our contract. We are way better in diamonds than No-Trump here.



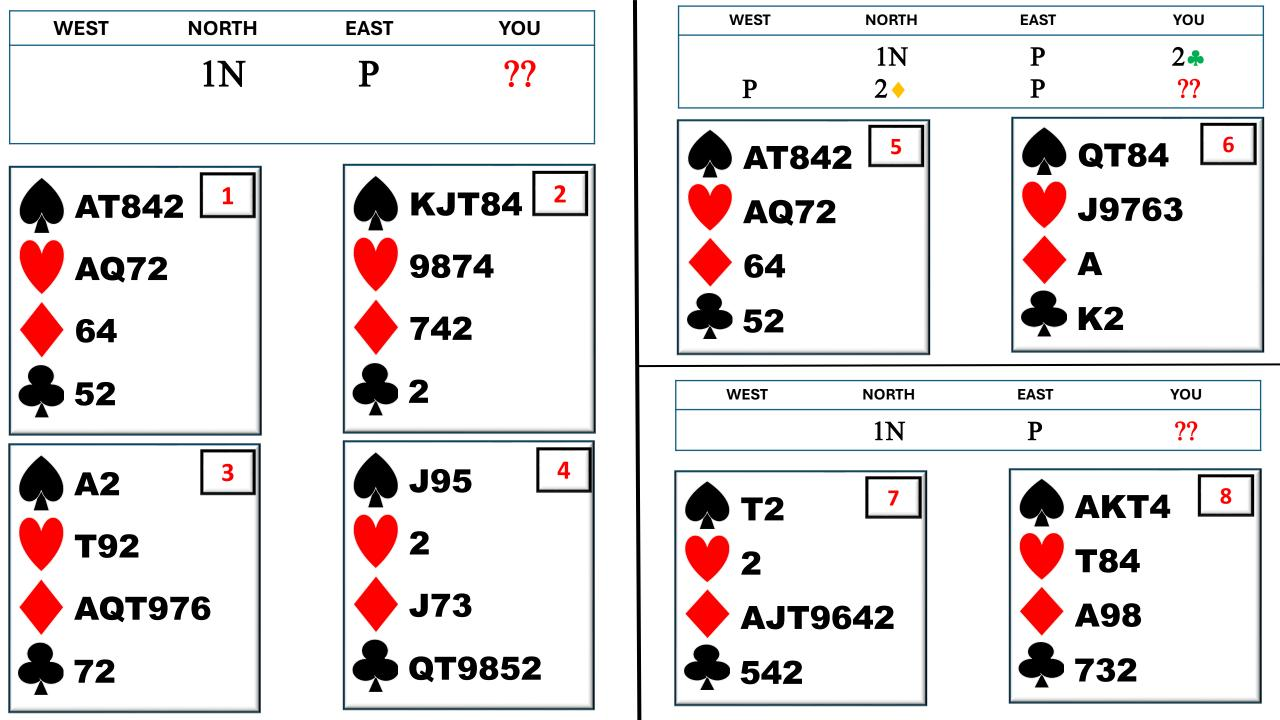


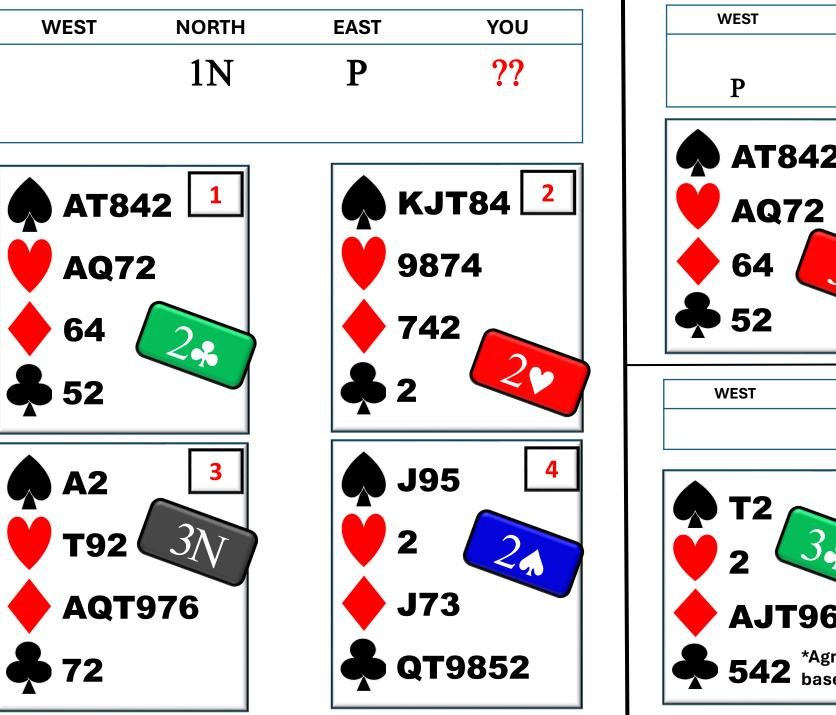
RULE - Remember, Systems on over double and 2 Club overcalls.^a

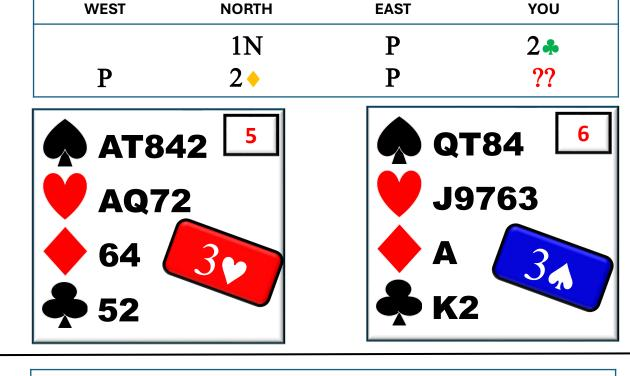




RULE - With game forcing hands (not enough for slam) and long minors, it's almost always correct to play 3NT















WEEKS 3 8 4

OPENING LEADSGUIDELINES FOR THE TOUGHEST POSITION OF CARD PLAY

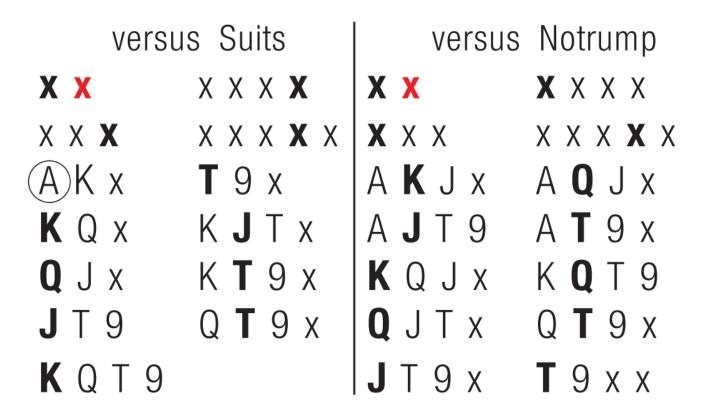
IT IS NICE WHEN WE HAVE ONE OF THESE STANDARD LEADS AVAILABLE IN OUR HAND.

UNFORTUNATELY, WE WON'T ALWAYS HAVE SUCH A CLEAR CHOICE AVAILABLE WHEN WE ARE THE OPENING LEADER.


THE CARDS IN BOLD ARE CONSIDERED STANDARD LEADS. (note the slight differences when we are defending vs. suits & no-trump.)

**This is from the old ACBL convention card. A new version is being released that will look very similar in this area.

Standard Leads

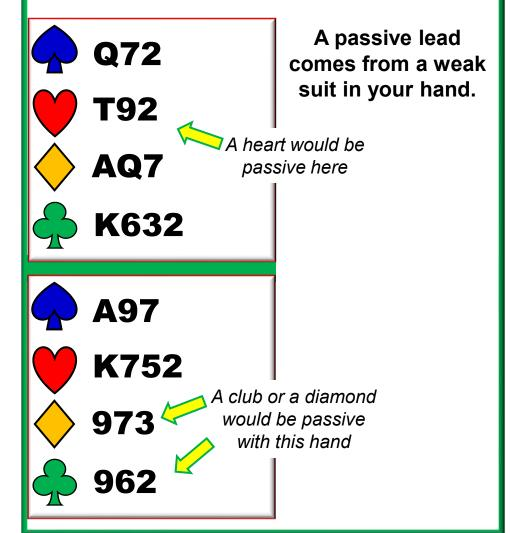


The above picture might look familiar. It can be found on every ACBL convention card in the lower left hand corner ©.



PASSIVE LEADS

Passive opening leads are made when we fear giving up tricks to the other side with our lead.



WHEN TO BE PASSIVE

LEVEL

The lower the level, the more likely a passive lead will work.

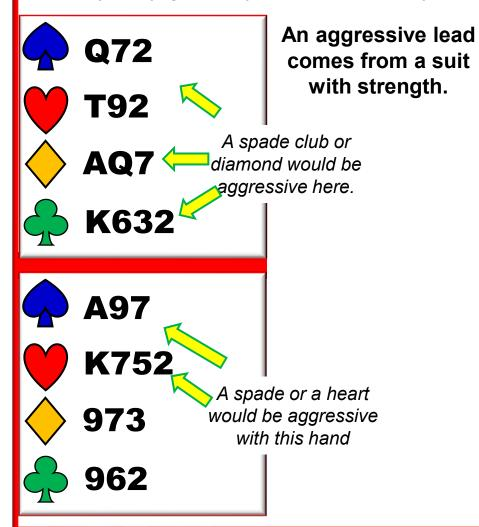
We almost always lead passively against Slams.

STRENGTH

The stronger declarer's hand is, the more passive you want to be.

AGGRESSIVE LEADS

Aggressive opening leads are made when we are in a rush to get our tricks. We fear they may go away if we don't hurry.



WHEN TO BE AGGRESSIVE

SIDE SUITS

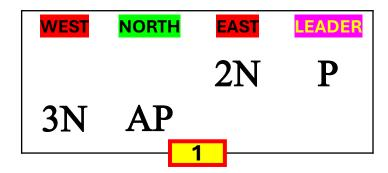
If either dummy or declarer have shown a strong side suit, an aggressive lead is frequently best.

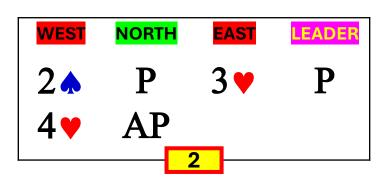
SHAPE

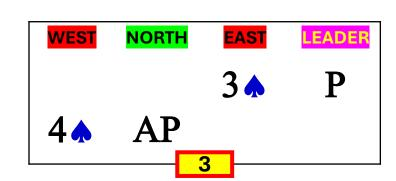
The more shape the declarer has, the more likely they will be able to pitch losers away quickly. Aggressive leads can help to establish our side's tricks prior to declarer pitching away those losers.

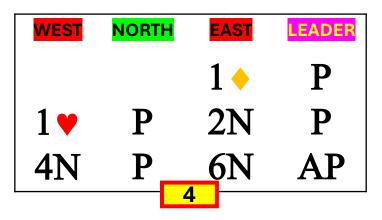
PASSIVE or AGGRESSIVE?

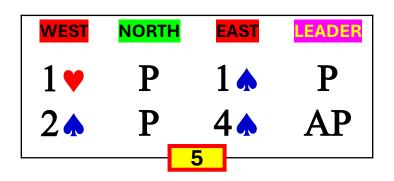
PASSIVE or AGGRESSIVE?





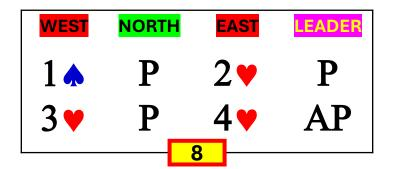


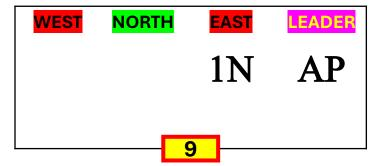




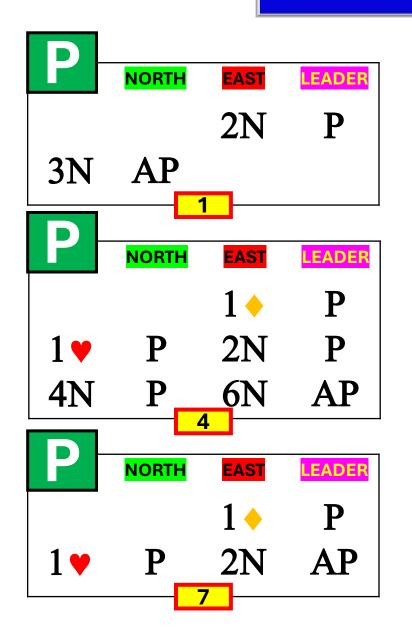
WEST	NORTH	EAST	LEADER
		1 🔻	P
1 🔥	P	4 🕶	AP
		<u> </u>	

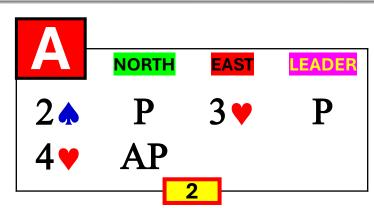
WEST	NORTH	EAST	LEADER
		1 🔸	P
1 🕶	P	2N	AP
		7	

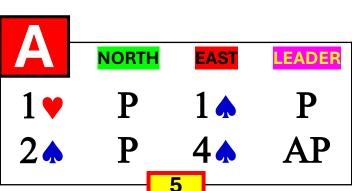


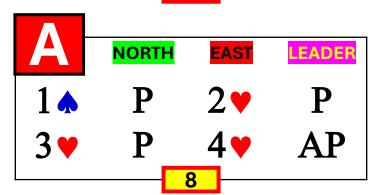


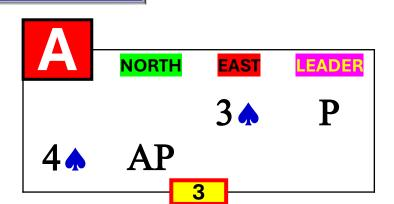
PASSIVE or AGGRESSIVE?

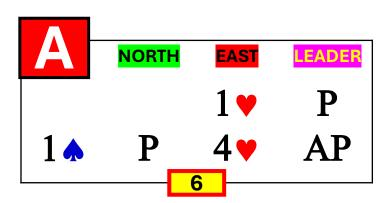


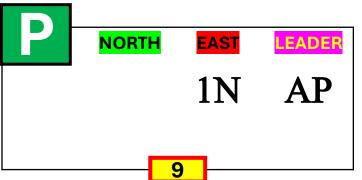












NO – TRUMP LEADS VS. SUIT LEADS

NO - TRUMP LEADS

4th BEST FROM YOUR LONGEST & STRONGEST

LEADING AWAY FROM HONORS IS EXPECTED

SET UP YOUR LONG SUITS AS QUICKLY AS YOU CAN

WE WANT TO SCORE TRICKS WITH OUR SMALL CARDS (LENGTH)

USUALLY STAY AWAY FROM OPPONENTS' SUITS

UNLESS WE CAN SEE A SOURCE OF TRICKS FOR OUR SIDE

PARTNER'S SUIT IS GOOD, BUT NOT ALWAYS RIGHT.

HOW MANY PTS. DOES PARTNER HAVE? DO THEY HAVE ENTRIES? IS THERE SOMETHING BETTER?

SUIT LEADS

WE USUALLY LEAD PASSIVELY HERE

EXCEPT WHEN THE AUCTION TELLS US THERE MAY BE URGENCY

LEAD SINGLETONS FOR RUFFS

EASY WAY TO GET EXTRA TRICKS AGAINST SUITS.

DON'T TRY TO BE A GENIUS ON THE LEAD

MAKING "NORMAL" LEADS IS A GOOD WAY TO STAY WITH THE FIELD

LEAD UNBID SUITS

WE CAN FREQUENTLY FIND/DEVELOP TRICKS IN THESE SUITS

LEADING TRUMP CAN BE RIGHT FOR MANY REASONS

DON'T LEAD SINGLEETON TRUMPS

LEADING STRATEGIES FOR DIFFERENT CONTRACTS

NO - TRUMP LEADS

TYPICALLY AGGRESSIVE LEADS

TRY TO SET UP OUR LENGTH

TRICKS ARE NOT AS LIKELY TO GO AWAY

COMMON NO-TRUMP LEADS

4TH BEST FROM LONGEST TOP OF NOTHING TOP OF 3 TOUCHING HONORS

SUIT LEADS

TYPICALLY PASSIVE LEADS

TRY NOT TO GIVE UP TRICKS

TRICKS CAN DISAPPEAR QUICKLY

COMMON SUIT LEADS

SINGLETONS DOUBLETONS* TOP OF 2 TOUCHING HONORS

*When leading doubletons vs. suit contracts, we will usually need a trump entry in our hand also.

WHEN DEFENDING VS. A SUIT, DO NOT;

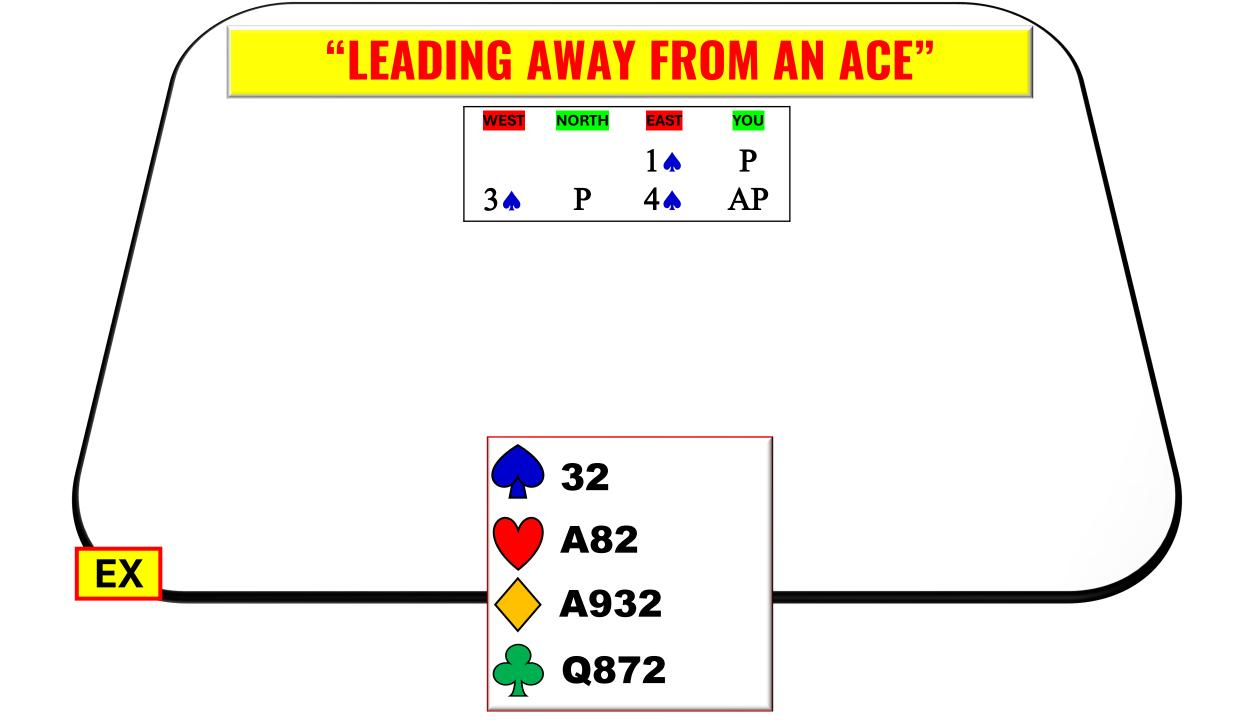
LEAD AWAY FROM ACES

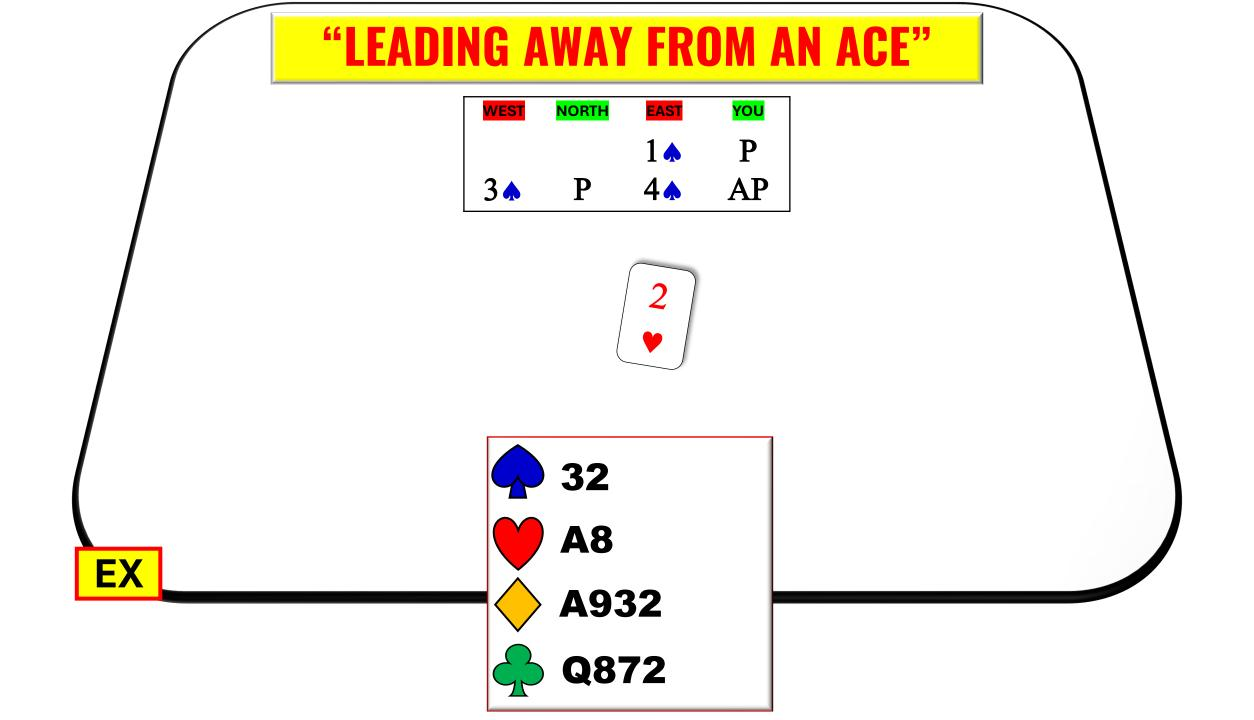
LEAD UNSUPPORTED ACES

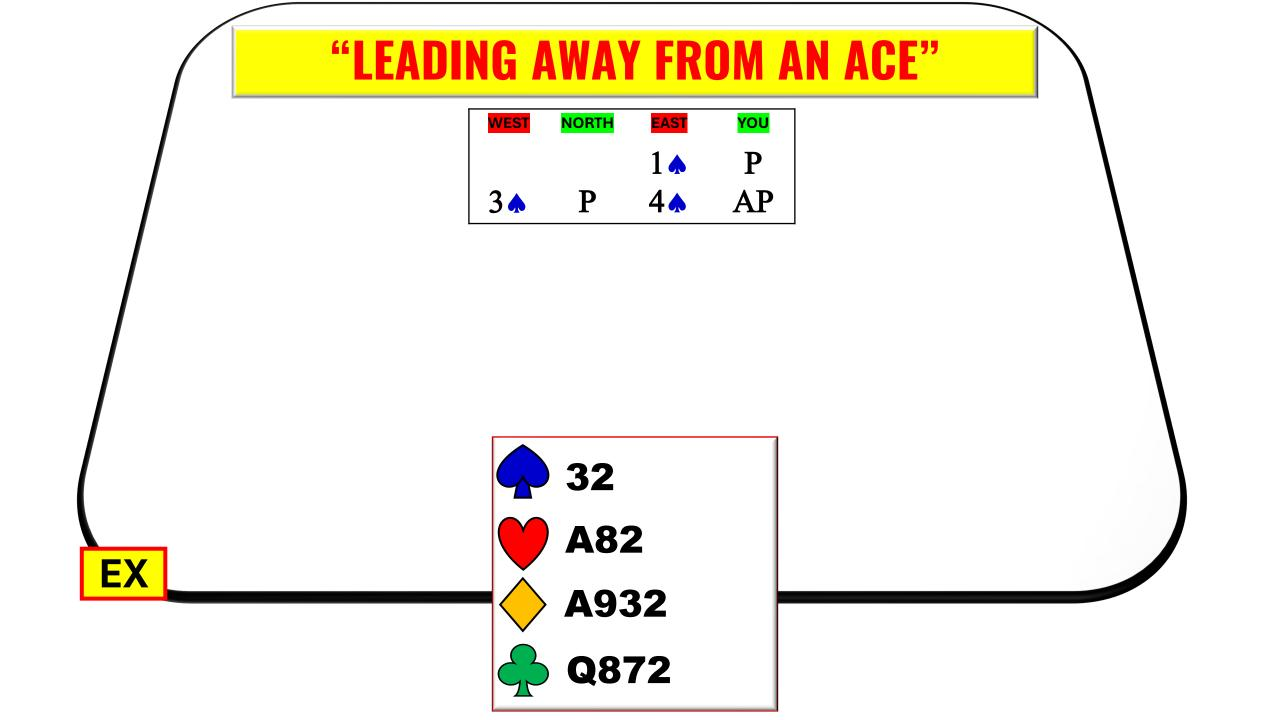
LEAD SINGLETON TRUMPS

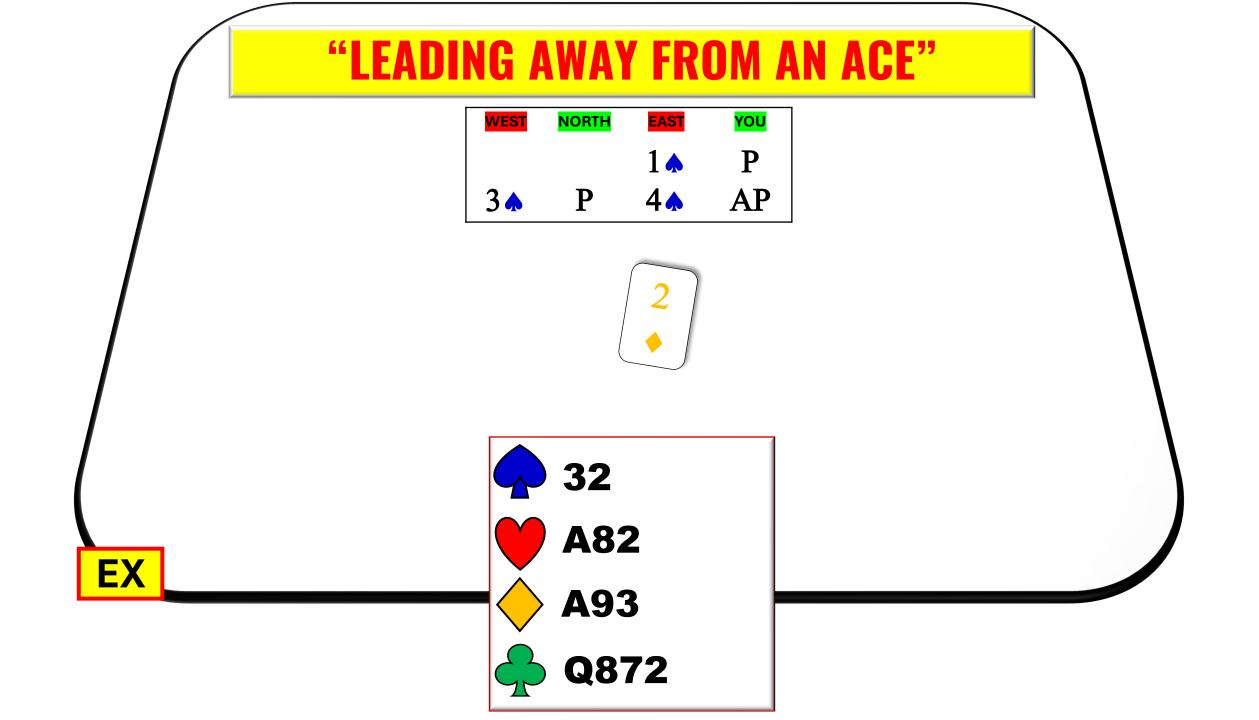
LEAD THE OPPONENTS' OTHER SUITS


LEAD DOUBLETONS WITHOUT TRUMP ENTRY












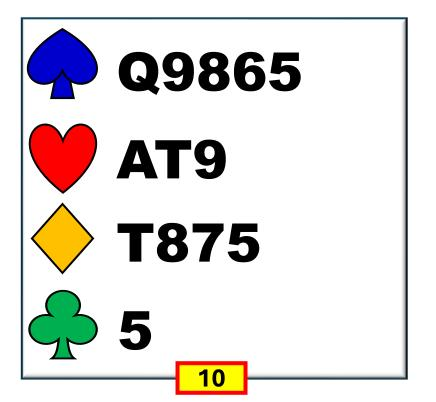


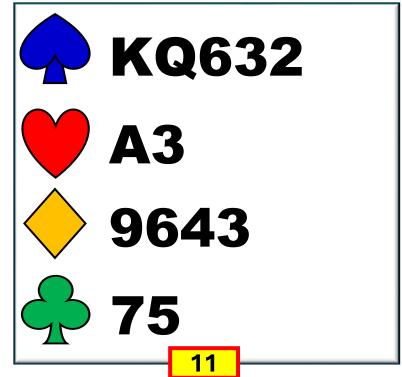
LET'S MAKE SOME LEADS

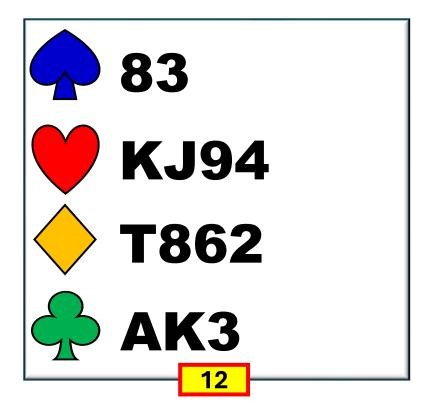
WEST	NORTH	EAST	YOU
	1.	1 ♥	1 🔥
2.	P	2 🔸	P
3♥	P	4 🕶	AP

WEST	NORTH	EAST	YOU
		1N	P
3N	AP		

WEST	NORTH	EAST	YOU
		1 🕶	P
1N	P	2.	AP



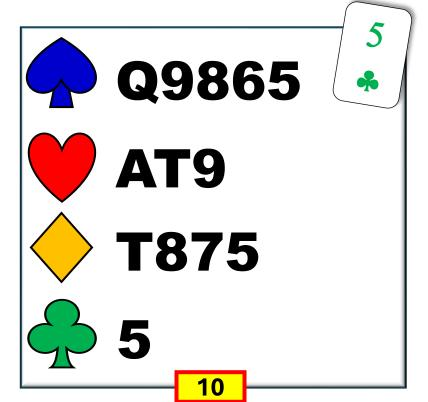


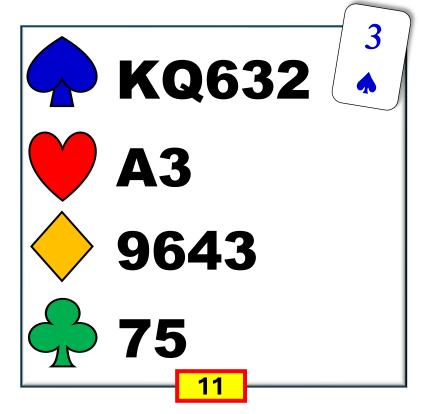


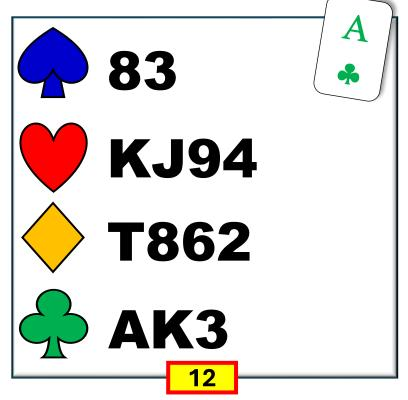
WEST	NORTH	EAST	YOU
	1.	1 ♥	1 🔥
2.	P	2 🔸	P
3 ♥	P	4♥	AP

WEST	NORTH	EAST	YOU
		1N	P
3N	AP		

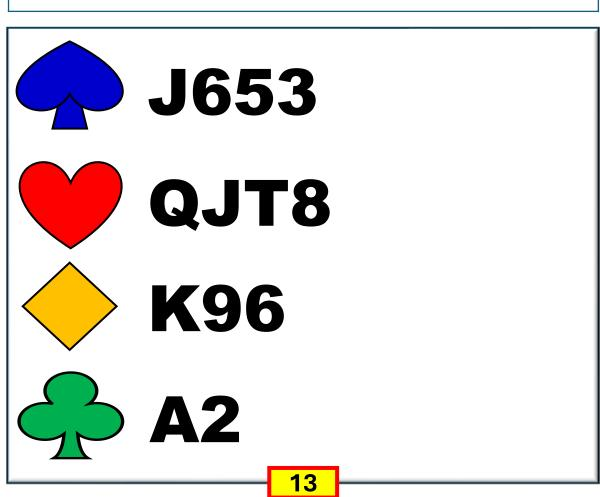
WEST	NORTH	EAST	YOU
		1 •	P
1N	P	2.	AP












WE LEAD TRUMP

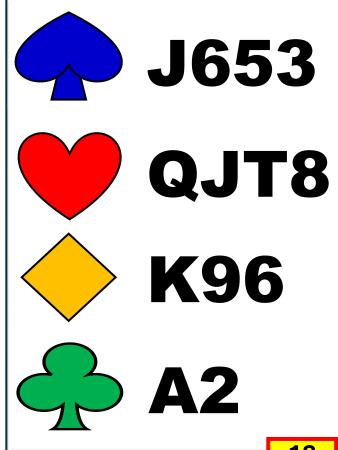
WHEN WE WANT TO LIMIT THE ABILITY OF THE DECLARER TO TRUMP CARDS IN ONE OR BOTH OF THEIR HANDS.

A CLASSIC TRUMP LEAD WILL OCCUR WHEN A PREFERENCE OF 2 SUITS HAS BEEN MADE.

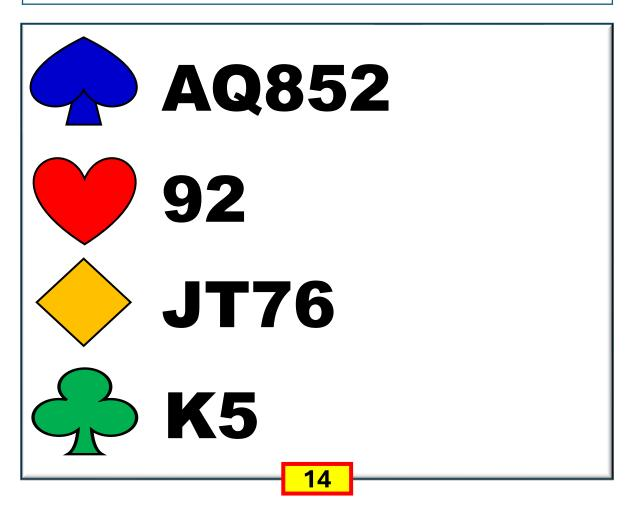
Correct Lead:







WEST	NORTH	EAST	YOU
1 🔸	P	1♥	1 🛦
2 🚓	P	2 🕶	P
3♥	P	4♥	AP



WE LEAD TRUMP

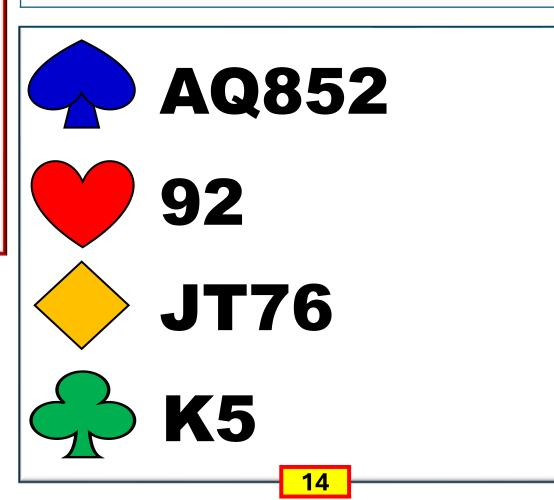
WHEN WE WANT TO AVOID GIVING UP A TRICK WITH OUR OTHER CHOICES

SOMETIMES A TRUMP LEAD WILL BE THE SAFEST WAY TO EXIT YOUR HAND.

Correct Lead:



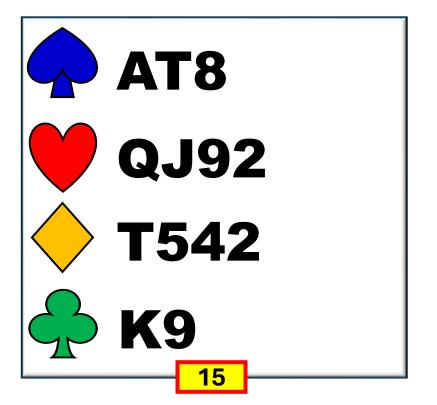
WEST	NORTH	EAST	YOU
1 🔸	P	1♥	1 🛦
2 🚓	P	2 🕶	P
3♥	P	4 💙	AP

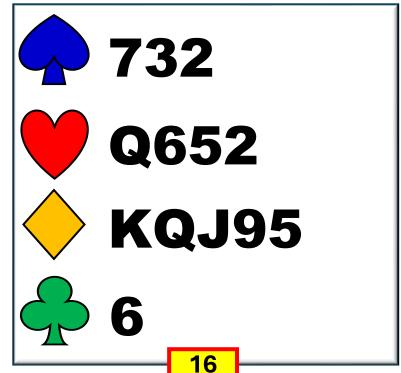


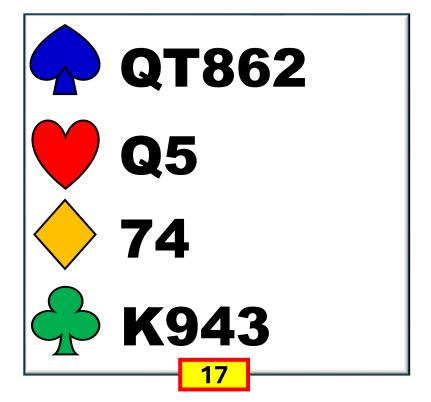
WEST	NORTH	EAST	YOU
		1 🔥	P
2.	AP		

WEST	NORTH	EAST	YOU
		1 🔷	P
1 🔥	P	1N	P
3N	AP		

WEST	NORTH	EAST	YOU
1 •	1 ♥	1N	P
3N	AP		



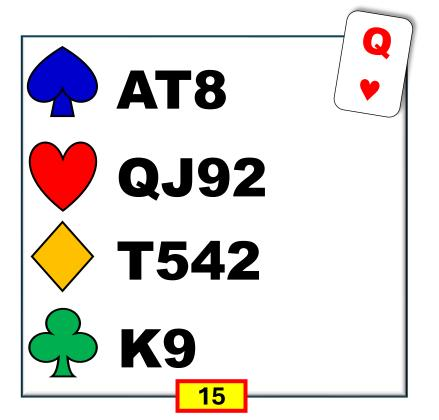


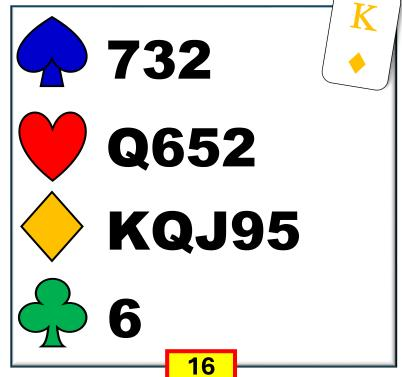


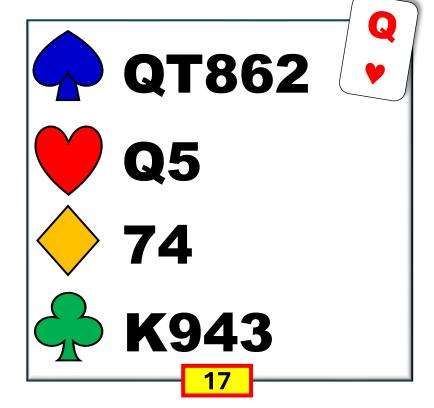
WEST	NORTH	EAST	YOU
		1 🔥	P
2.	AP		

WEST	NORTH	EAST	YOU
		1 🔸	P
1 🔥	P	1N	P
3N	AP		

WEST	NORTH	EAST	YOU
1 🔷	1 ♥	1N	P
3N	AP		



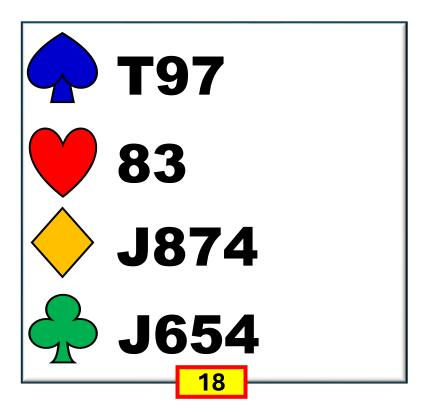


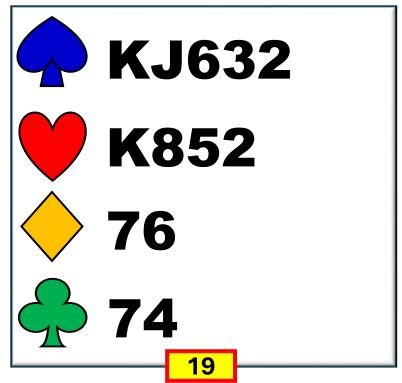


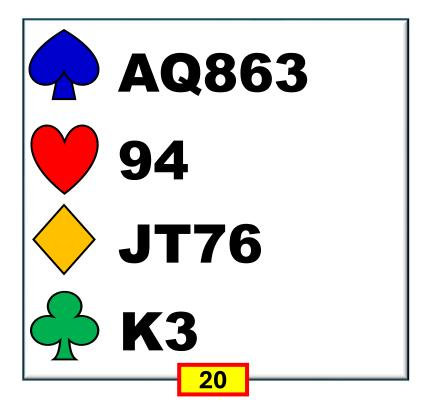
WEST	NORTH	EAST	YOU
	AP	2N	P
3N			

WEST	NORTH	EAST	YOU
1.	P	1 🔥	P
2.	P	2N	P
3N			

WEST	NORT H	EAST	YOU
		1♥	P
1N	P	2.	AP







WEST	NORTH	EAST	YOU
	AP	2N	P
3N			

WEST	NORTH	EAST	YOU
1.	P	1 🔥	P
2.	P	2N	P
3N			

WEST	NORTH	EAST	YOU
		1.	1 🔥
3	3 🔥	5 ♣	AP

